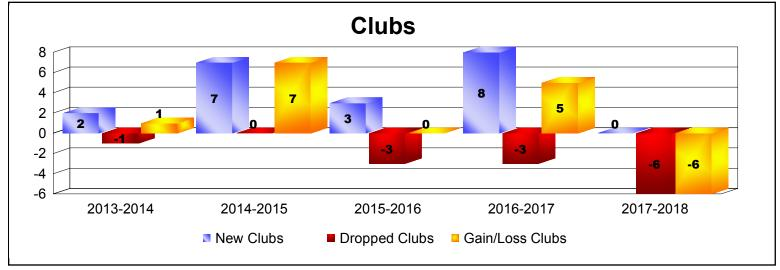
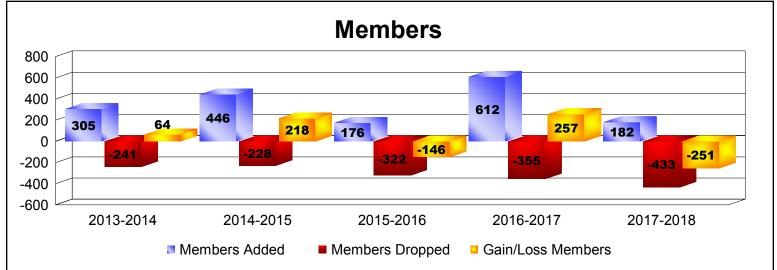
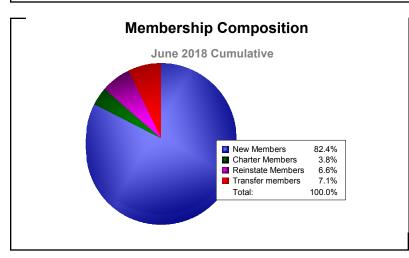
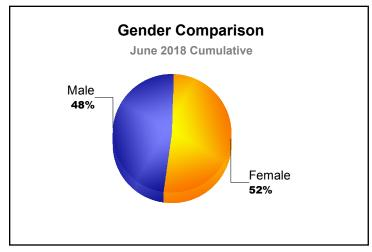
District H 3 As of June 2018 Cumulative

Year	New Clubs	Dropped Clubs	Gain/ Loss Clubs	New Members	Charter Members	Reinstate Members	Transfer Members	Total Member Added	Total Members Dropped	Gain/ Loss Members
2013-2014	2	-1	1	226	46	26	7	305	-241	64
2014-2015	7	0	7	224	179	16	27	446	-228	218
2015-2016	3	-3	0	99	68	8	1	176	-322	-146
2016-2017	8	-3	5	425	176	7	4	612	-355	257
2017-2018	0	-6	-6	150	7	12	13	182	-433	-251
Average	4	-3	1	225	95	14	10	344	-316	28









MBR0065 Page 1 of 1 8/27/2018 9:21:48AM